

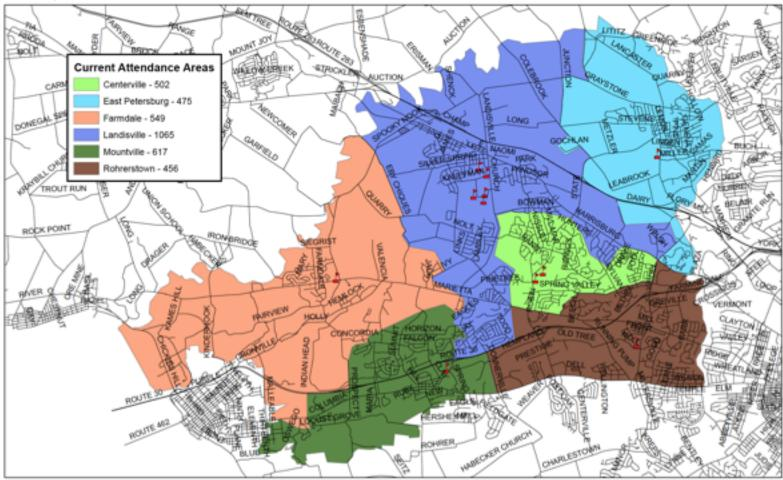
# **Hempfield School District**

# Enrollment & Attendance Area Realignment

The maps provided in this presentation are for illustration purposes only. Please verify all attendance areas with the school district in person prior to purchasing any property.

**October 2, 2018: Board Meeting** 

#### Current Attendance Areas October 2, 2018



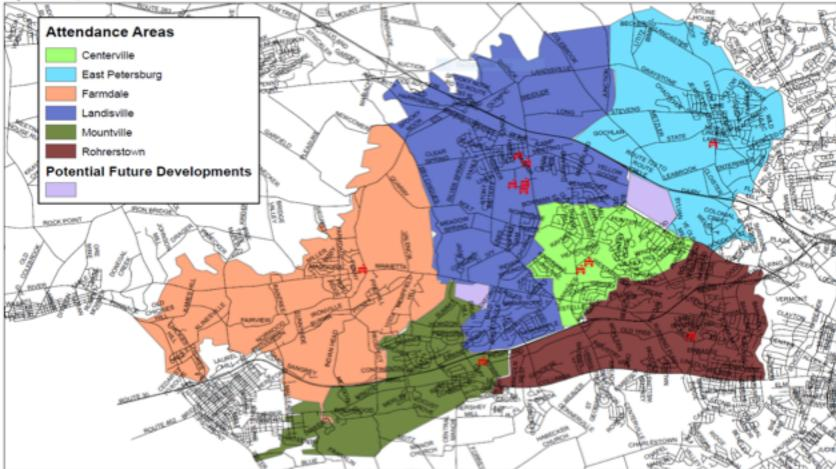


# **Goals To Be Accomplished**

- More even distribution of elementary student numbers across our school buildings
- Establish capacity for some growth in all elementary buildings
- Avoid splitting of neighborhoods and minimize scope of impact to the extent practical
- Strategic placement of special programs to maintain continuity of cohort movement through grade levels (e.g. autistic support classrooms, emotional support classes)
- Effective and open communication of process

Proposed Attendance Areas

September 11, 2018





# **Revision to September 11, 2018 Proposal**

- More even distribution of elementary student numbers across our school buildings (2-3 years without another realignment after 2019-20)
- Establish capacity for some growth in all elementary buildings
- Avoid splitting of neighborhoods and minimize scope of impact to the extent practical
- Strategic placement of special programs to maintain continuity of cohort movement through grade levels (e.g. autistic support classrooms, emotional support classes)
- Effective and open communication of process

• Fewer students impacted in first phase of realignment (369 to 244, K-6)



# **Sequence of Potential Moves**

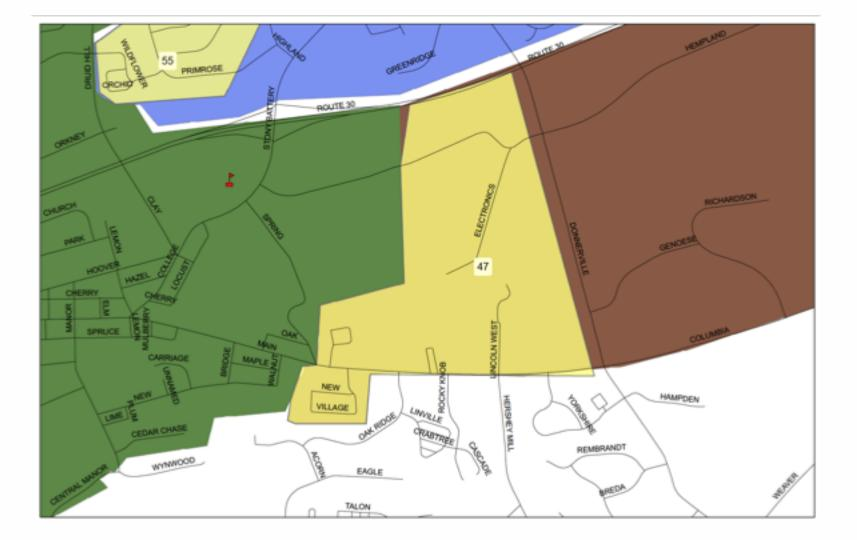
- Mountville to Rohrerstown (47 students K-6)
- Landisville to East Petersburg (74 students K-6)
- Mountville to Landisville (55 students K-6)
- Landisville to Centerville
- (52 students K-6)
- Farmdale to Landisville (16 students K-6)
- Farmdale to Landisville (31 students K-6)
- Landisville to Centerville (54 students K-6)
- Centerville to Rohrerstown (40 students K-6)



#### **Mountville to Rohrerstown**

	CES	EPES	FES	LPC/LIC	MES	RES
Enrollment (9/25/18 )	502	475	549	583 / 482	617	456
Lincoln West, East of walking areas					- 47	+ 47
New Total	502	475	549	583 / 482	570	503

- Reduces MES, Increases RES
- Does not move walkers
- 70 Single Family Homes being built (Archer Lane) eliminates capacity gained
- Potential 300 Apartments (Columbia Drive-In) not addressed with this move

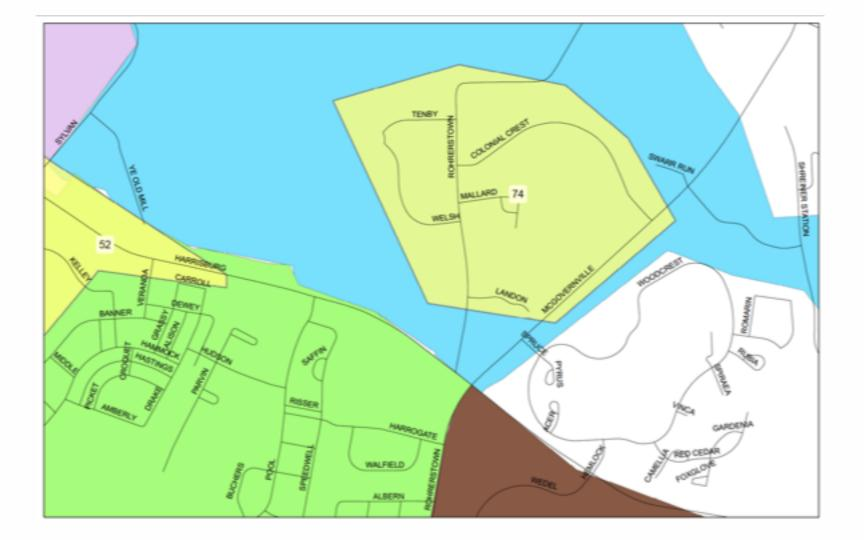




# Landisville to East Petersburg

	CES	EPES	FES	LPC/LIC	MES	RES
After MES to RES	502	475	549	583 / 482	570	503
Colonial Crest		+ 74		- 45 / - 29		
New Total	502	549	549	538 / 453	570	503

- Reduces LPC/LIC, Increases EPES
- Creates capacity for additional MES moves
- Complete occupancy of 60 Apartments (The Willows)
- 50 Duplex & 99 Single Family homes being built (Landis Farm) partially addresses need for additional capacity
- 30 Single Family (Stone Fence) not addressed with this move
- Could see some growth at EPES from Haydn Manor

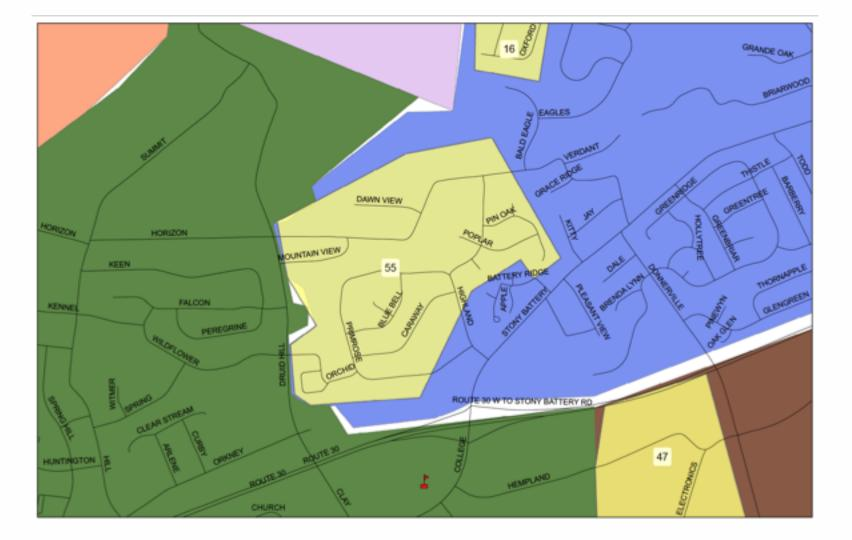




#### **Mountville to Landisville**

	CES	EPES	FES	LPC/LIC	MES	RES
After LPC/LIC to EPES	502	549	549	538 / 453	570	503
Horizon, Primrose				+ 33 / + 22	- 55	
New Total	502	549	549	571 / 475	515	503

- Reduces MES, Increases LPC/LIC
- 70 Single Family Homes being built (Archer Lane) provides capacity for 15 to 25 additional students
- Potential 300 Apartments (Columbia Drive-In) not addressed with this move

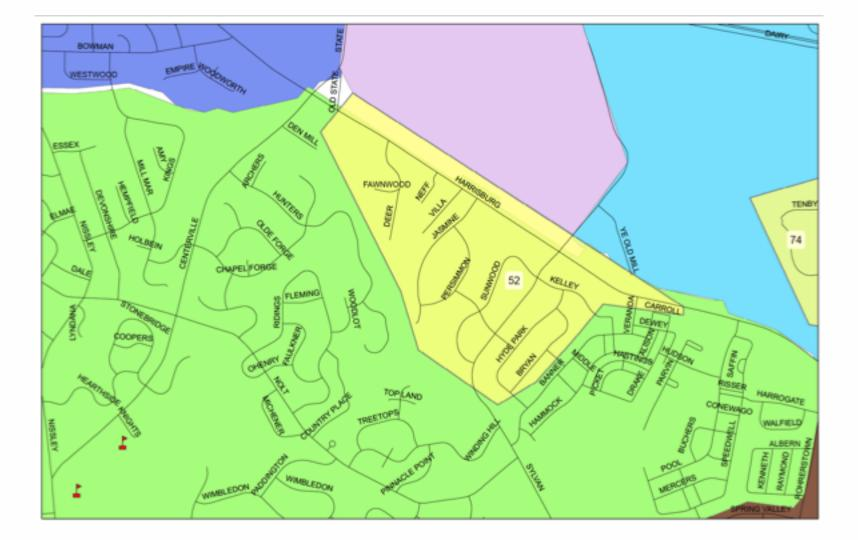




# Landisville to Centerville (1)

	CES	EPES	FES	LPC/LIC	MES	RES
After MES to LPC/LIC	502	549	549	571 / 475	515	503
Harrisburg Pike	+ 52			- 31 / - 21		
New Total	554	549	549	540 / 454	515	503

- Reduces LPC/LIC, Increases CES
- 50 Duplex & 99 Single Family homes being built (Landis Farm)- completes need for additional capacity
- 30 Single Family homes (Stone Fence)- capacity needs addressed
- Longer term conceptual developments not addressed with this move

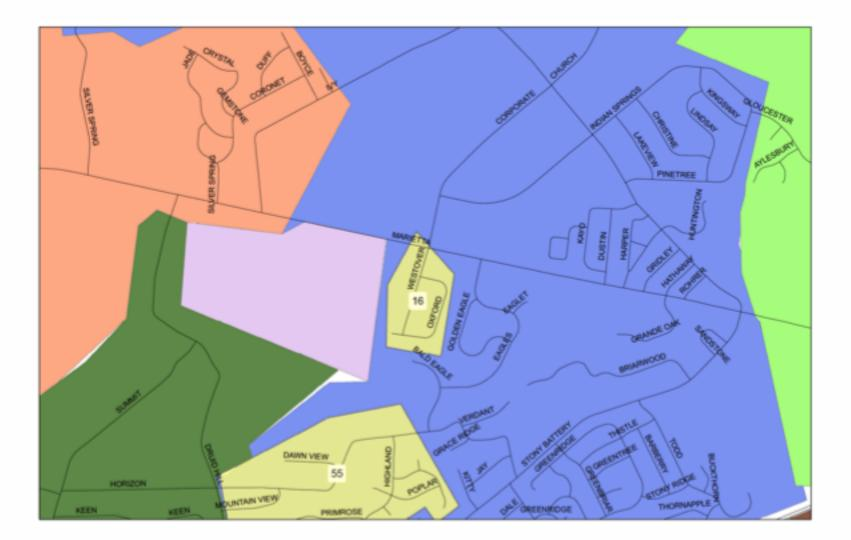




# **Farmdale to Landisville (1)**

	CES	EPES	FES	LPC/LIC	MES	RES
After LPC/LIC to CES	554	549	549	540 / 454	515	503
Westover, Oxford			-16	+ 13 / + 3		
New Total	554	549	533	553 / 457	515	503

- Reduces FES, Increases LPC/LIC
- 5 Single Family homes (Ironridge) capacity need addressed
- 50 Apartments (Summit Living) capacity need addressed
- 50 Apartments (could start Summer 2019) capacity need potentially addressed
- 100 Single Family (Pitney, 2020 to long-term) not addressed with this move

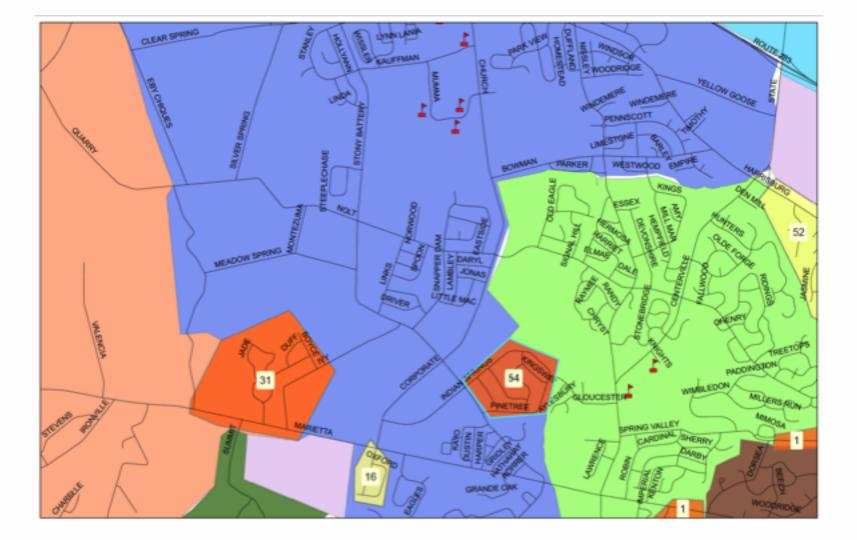




# **Farmdale to Landisville (2)**

	CES	EPES	FES	LPC/LIC	MES	RES
After LPC/LIC to CES	554	549	533	553 / 457	515	503
			- 31	+ 17 / + 14		
New Total	554	549	502	570 / 471	515	503

- Reduces FES, Increases LPC/LIC
- 50 Apartments (could start Summer 2019) capacity need addressed
- 100 Single Family (Pitney Rd, need approval, 2020) capacity needed for initial phases addressed
- Going to need to address loss of previously created capacity at LPC/LIC
- Longer term conceptual developments not addressed with this move






### Landisville to Centerville (2)

	CES	EPES	FES	LPC/LIC	MES	RES
After LPC/LIC to CES	554	549	502	570 / 471	515	503
	+ 54			- 32 / - 22		
New Total	608	549	502	538 / 449	515	503

- Reduces LPC/LIC, Increases CES
- Regain additional capacity with expected increase from Landis Farm & Stone Fence (LPC/LIC)
- Going to need to address capacity at CES
- Longer term conceptual developments not addressed with this move

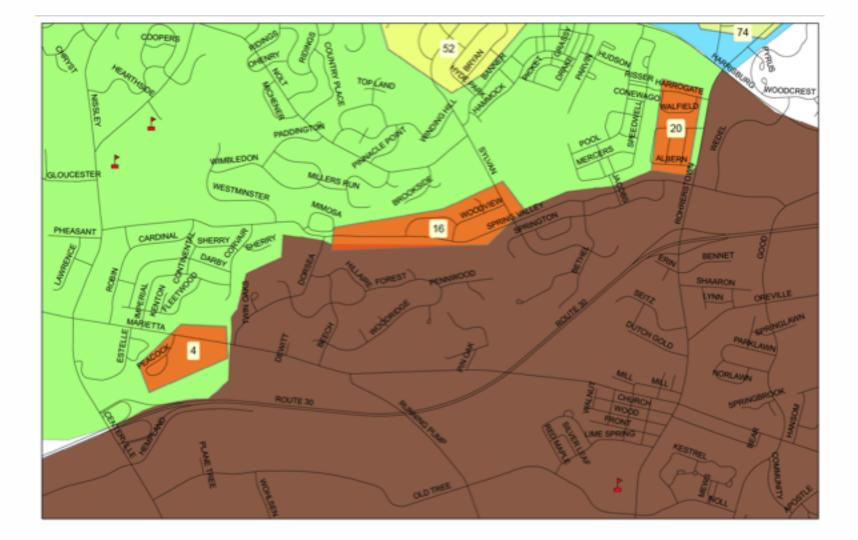




#### **Centerville to Rohrerstown**

	CES	EPES	FES	LPC/LIC	MES	RES
After LPC/LIC to CES	608	549	502	538 / 449	515	503
	- 40					+ 40
New Total	568	549	502	538 / 449	515	543

- Reduces CES, Increases RES
- Final move creates balance and capacity for known and projected growth over the next 3-6 years
- Could see some growth at RES from Lime Spring Apartments
- Longer term conceptual developments not addressed at this time may require additional moves in future but hope to avoid within next 5-6 years





#### **Impact of Moving Less Areas for 2019-20**

	CES	EPES	FES	LPC/LIC	MES	RES
New Total	554	549	533	553 / 457	515	503

Stopping after Farmdale to Landisville 1 (moves above dotted line)

- Second set of 50 Apartments (could start Summer 2019) could push FES to 580 to 590
- 100 Single Family (Pitney, 2020 to long-term) could push FES to 620 to 640+
- 300 Apartments (Columbia Drive-in) could could push MES & FES well over 620+
- LPC/LIC may not have capacity for Landis Farm & Stone Fence growth
- Much more likely to need another Attendance Area Realignment in 5 years or less

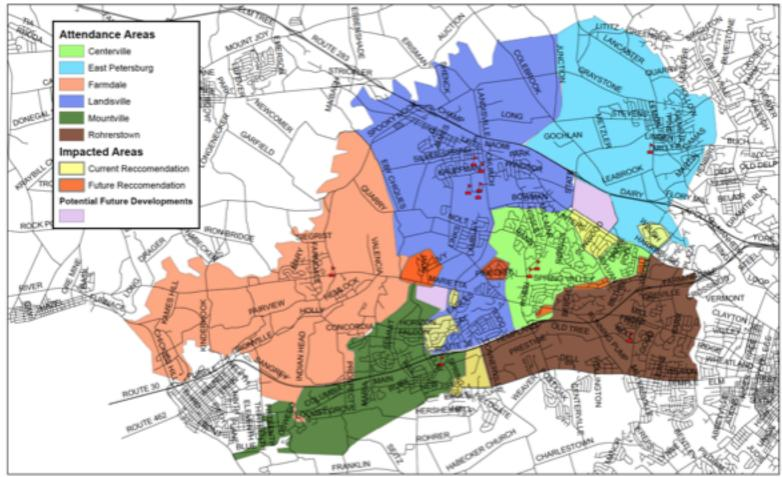


#### **Administrative Recommendations**

#### **Continue planning related to the Short-Term Balanced Option**

- Continue to review all phases described above
- Consider stopping after Farmdale to Landisville 1 but recognize potential need for a more immediate realignment beyond 2019-20
- Communicate with impacted stakeholders
- Continue to monitor enrollment trends through the end of December 2018 and make additional adjustments, if necessary
- Seek Board approval of final plan in January 2019
- Ongoing enrollment trend monitoring to be used for future recommendations

#### Proposed Attendance Areas October 2, 2018





#### **Administrative Recommendations**

- Allow 5th graders to remain at current school with parent/guardian transport
- Allow 7th graders to remain at current school, busing possible due to HHS runs
- All other grades would need to move to new schools
  - Kindergarten through 4th grade
  - 6th graders moving into 7th grade



#### **Building Meeting Timeline**

#### All meetings 6:30 p.m. to 8 p.m.

- Thursday, October 11 LPC/LIC (at LIC)
- Tuesday, October 16 RES
- Tuesday, October 23 MES
- Thursday, October 25 FES
- Tuesday, October 30 CES
- Thursday, November 1 EPES



#### Timeline

- **Spring/Summer 2018:** Initial planning and discussions
- 8/14/2018: Initial School Board presentation
- 9/11/2018: Proposal(s) shared with School Board
- 10/2/2018: Additional School Board Presentation
- October November 2018: Building level meetings with community stakeholders and ongoing conversation with and updates to the Board
- 1/15/2019: School Board vote on final proposal
- Second Semester 2019: Transition plan communication and work with impacted stakeholders
- 2019-2020: New attendance area boundaries in effect